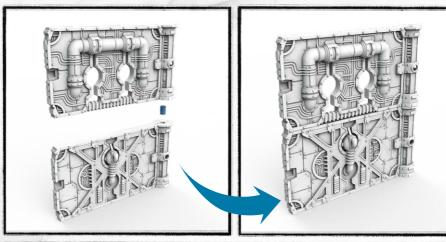



Kazumi Temple Models Assembling Manual

THIS PRODUCT IS NOT A TOY. NOT INTENDED FOR USE OF PERSONS 14 YEARS OF AGE OR YOUNGER.







Use modeling clippers Use glue Read before assembly





THIS PRODUCT IS NOT A TOY. NOT INTENDED FOR USE OF PERSONS 14 YEARS OF AGE OR YOUNGER.





A pair of clippers or a sharp modeling knife is recommended for removing parts from the sprue. For best results use plastic glue when assembling these models.

Warning! Not suitable for children under 36 months. Choking hazard due to small parts.

